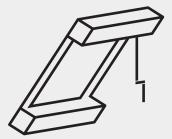


Dim-Out Blind System

Silent Gliss[®] 4590



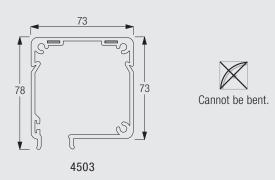
Product Information

- Crank operation
- Horizontal or sloping applications
- Fabrics are contained within the side profiles by rivets to prevent the fabric coming out
- Black or white profile as standard; silver and colours to special quote. Plastic components are black or white in all cases
- Choice of FR blackout fabrics. System can also be used as a flyscreen
- Delivered ready-assembled made-to-measure
- Delivered in white or black aluminium famework






Profile and Bending Information



How to Measure

Measurements for Silent Gliss Dim-Out Systems should be undertaken by a fully trained dim-out specialist.



Fitting Options

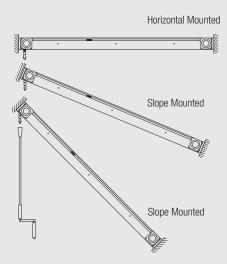
Fitting directly into structure

Fix the system direct to the structure by drilling through the frame.

Fitting with the use of a batten frame

Build a frame with wooden battens inside the recess of the structure and allow the blind to sit on the frame.

Horizontal or sloping fitting



Standard Accessories

0501 L-Bracket





4590