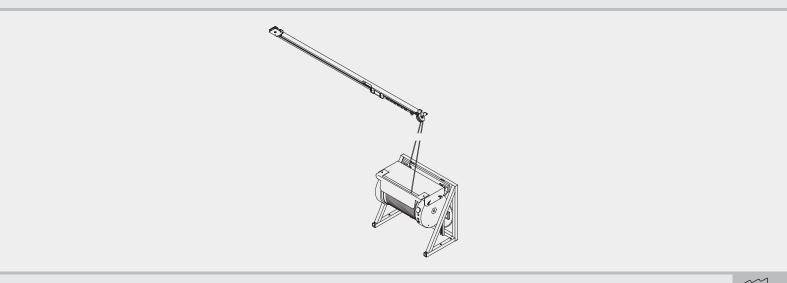
## Electric Curtain Track System

# Silent Gliss<sup>®</sup> 5800



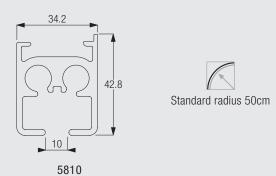
#### **Product Information**

- For very heavy installations
- Exceptionally neat profile for size of system, especially compared with traditional stage tracks
- Extremely wide choice of stacking options including multiple stacking
- Profiles can be mounted in parallel for increased overlap
- Emergency stop button
- Floor or wall mounting of motor. Can also be mounted above the track itself
- Non-stretch steel core rope in internal channels
- Automatic limit switches and built in thermal overload
- Motor speed 20cm per second
- Systems may be up to 60m long and curtains 270kg in weight
- Silver only
- Can be combined with Radio Remote Control System Silent Gliss 9940/0450





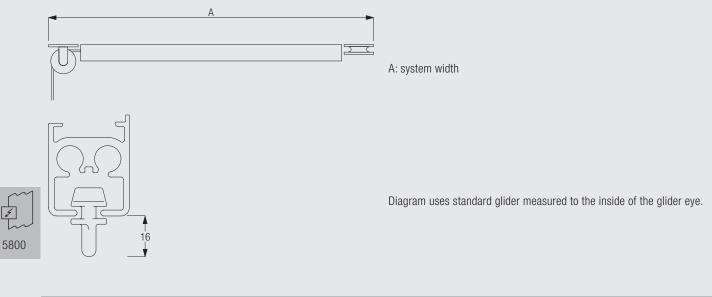
## Profile, Bending and Specification Information




Specification Guide - download from www.silentgliss.co.uk (password required).

Silent Gliss 5800, electrically operated, anodised aluminium, complete and assembled with motor 5805, cord guide/returns, drive rope and rollers 5809 at 5/m. Track top fixed with Silent Gliss patent fixing clamps 6209 at approx 100cm centres, each clamp screwed plus endpieces. Wiring (by others measured elsewhere) to be strictly in accordance with Silent Gliss wiring diagrams.

#### How to measure







60m





	10 m	20 m	30 m	40 m	50 m	60 m
	245	227	210	-	-	-
	270	252	234	216	198	180
<u>■₩</u>	185	173	160	-	-	-
	190	180	170	160	150	140
	135	127	120	-	-	-
	140	132	124	116	108	100
	70	65	60	-	-	-
	75	68	61	54	47	40
Market The State of S	55	45	40	-	-	-
100 <sup>001</sup> 3835	60	57	54	51	48	45
(kg max.)						

It is essential with electrically-operated curtain tracks to choose a system which can readily cope with the specific demands to be placed on it. The most crucial factor is the total weight of the curtains to be transported by it but then come further questions such as how the curtains are to stack, are there bends involved, ceiling or wall fix, the type of curtain heading etc.

Please refer to load graphs on the application chart. Multiple applications with equally wide curtain stacks are also possible.

## System Options

#### Parallel mounting of profiles

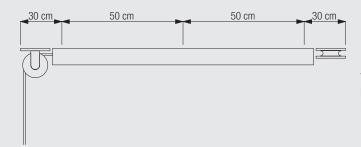


For better overlapping of the curtains, two profiles can be mounted in parallel. Therefore, a minimum distance of 76mm must be observed between centre parts of return pulleys.

### **Fitting Information**

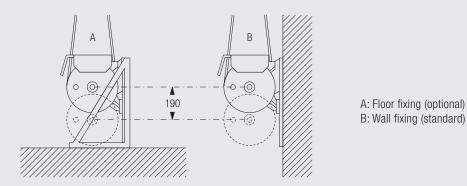
For all electrically operated curtain track systems, a connection point should be made available at a distance of no greater than 1 metre from the motor. This should be discreetly situated behind the curtain taking care that the motor will not obstruct access to the socket.

#### Bracket and profile positioning

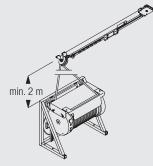


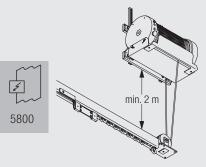
This motor is enormously strong and both fixing points and ceiling must be accordingly solid. Timber soffit at least 4cm thick over complete length of track is recommended. 5800

## Fitting of motor



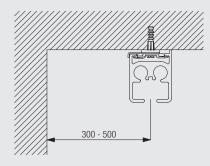
The steel core rope is tensioned by using the motor weight. Vertical variation possible up to 190mm. Minimum distance from track to motor is 2m.





## **Fitting Options**

## Ceiling fix with clamp 6209





Clamp



## **Standard Accessories**

			5805	Motor	
5809	Roller glider	(C)	5810	Profile	
5811	Overlap arm	e fe f	5814	Cable	0
5815	Cord guide return		5816	Cord guide	E
5821	Anchor rail		5822	Sliding block	4 
5824	Endstop	<u>e</u>	6209	Clamp	

## **Optional Accessories**

0578	Pattress box		0615	Latching switch inc. pattress box	
5741	Klik plug		5742	Klik socket	
5806	Pilot runner	A A A A A A A A A A A A A A A A A A A	5813	floor frame	
5829	2 hole fixing plate	00. 00	5829	2 hole fixing plate	5800
6203	Connecting bridge	C VOI	6228	Double fixing plate	(° e

## Useful Information

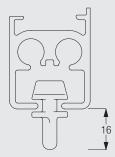
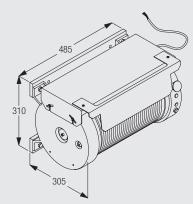


Diagram uses standard gliders measured to the inside of the glider eye.

## Motorisation

## Motor Silent Gliss 5805

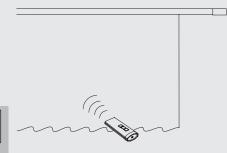


- Torque: 200Nm
- Voltage: 230V/115V
- Frequency: 50V/60Hz
- Power: 500W/550W
- Current: 2.2A/5A
- Speed: 20cm/sec
- Thermal overload Protection
- CEE Standard
- Mechanical end stop
- Weight: 30kg

### **Operating methods**

The 5805 motor can be equipped with a fixed switch. The system is compatible with a variety of other different control systems. **Must not be connected in parallel** 

Radio Control with Silent Gliss Systems 9940/0450



5800

The system can be combined with Radio Remote Control System Silent Gliss 9940/0450 with minimum wiring. For further details, please refer to catalogue section "Motors & Controls".

#### Wiring and connections

Important: Wiring diagrams are available from www.silentgliss.co.uk (password required). Please contact Silent Gliss for information on access.





# www.silentgliss.co.uk

# www.silentglissglobal.com

Silent Gliss Ltd Pyramid Business Park Poorhole Lane Broadstairs Kent CT10 2PT Great Britain

Tel: +44 (0) 1843 863571 Fax: +44 (0) 1843 864503 info@silentgliss.co.uk Silent Gliss Global Ltd Pyramid Business Park Poorhole Lane Broadstairs Kent CT10 2PT Great Britain

Tel: +44 (0) 1843 874250 Fax: +44 (0) 1843 874457 info@silentglissglobal.com