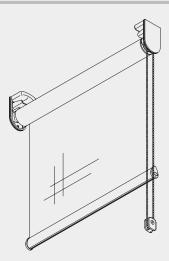
## Chain Operated Roller Blind System

## Silent Gliss® 4830



#### **Product Information**

- Medium/medium-heavy duty chain operated roller blind system, ideal for contract applications
- Thanks to the unique planetary gear, the operation is smooth and light and the blind stops instantly with no slippage
- The system can be used as single or as a side by side (linked) system with one chain, using a connection snap-in bracket for easy fitting from below
- The system (single) can be used up to a maximum width of 3.30 m, a maximum drop of 4 m or a maximum surface of 10 sqm
- As connected system, the maximum dimensions are for the width 6.60 m, the drop 4 m and the maximum surface the same as for the single system, 10 sqm
- The maximum load should not exceed for both, single as well as connected (side by side) systems, a maximum weight of 7 kg
- Wall, ceiling or recess fitting. Special features like adjustable stainless steel brackets for
  easy vertical adjustment of fabric or pre-fitted hook-in stainless steel plates, which take
  the weight of the blind whilst the fitters carry out final positioning offer new comfort and
  precision to the fitting
- Over-roll protection stop and bracket covers round-up the elegant and finished design of this extraordinary blind system
- Supplied ready assembled, made-to-measure with fabric. Large and attractive fabric offer
- Double system option allows two blinds to be mounted in parallel on the same set of brackets - ideal when sheer and dim-out shading is required at same window

Supplied by

Silent Gliss Spares
Silent Gliss Systems

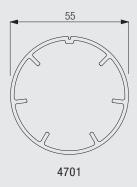
www.sg-s.co.uk email: sales@sg-s.co.uk tel: 01395 232528

Silent Gliss®



4830

#### **Profile and Specification Information**




#### Specification Guide - download from www.silentgliss.co.uk (password required).

Silent Gliss chain operated roller blind system for medium to medium/heavy weight fabric applications with unique planetary gear with integrated brake to ensure smooth operation and exact stopping with no slippage. Fixed to wall/ceiling/inside recess with 4707 bracket set with top and side covers to ensure neat appearance. 4714 hook in plates to be used for easy on-site installation. Optional side guide wires and aluminium fascia with rubber lip available to ensure no light gap at ceiling. Side by side system 4830 can be operated simultaneously by one chain, fitted with 4708 (wall)/4709 (ceiling) centre support brackets. Double system optional with brackets 4969/4971.

#### How to Measure

#### Single system

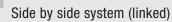


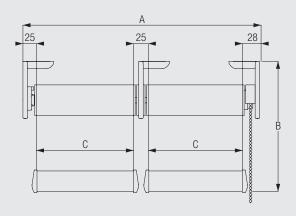
A: system width

B: system drop

C: fabric width

Attention: when installing the blind without bracket covers left and right, the total system width will be reduced by 6mm (2 x 3mm).





A: system width

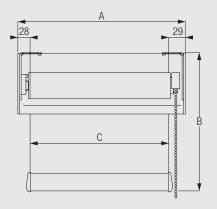
B: system drop

C: fabric width

Attention: when installing the blind without bracket covers left and right, the total system width will be reduced by 6mm (2 x 3mm).

4830

#### System with fascia 4702



- A: system width (= standard width + 8mm)
- B: system drop
- C: fabric width

#### **System Dimensions**



Single system: 3.30m Side by system (linked): 6.60m



50cm



4m



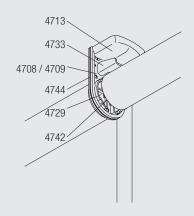
Single system: 10sqm Side by side system (linked): 10sqm



Single system: 7kg Side by side system (linked): 7kg

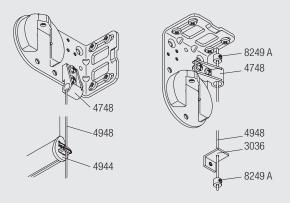
### System Options

Side by side (linked) systems with connection bracket 4708 (face fix) and 4709 (top fix)



- 4708 Connection bracket for wall fixing
- 4709 Connection bracket for ceiling fixing
- 4713 Bracket cover
- 4729 Connection flange (x2)
- 4733 Endstop
- 4742 Connection adapter (x2)
- 4744 Connection bracket cover

## Side guides for stabilising blind systems and sloped applications (up to 15° incline)



8249A Fastener 4944 Endcover

4948 Wire rope (1.5mm)

4748 Holder

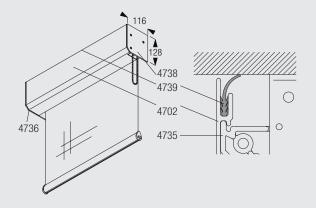
3036 Bracket

The bracket 3134 (with cover 3133) can be used as an alternative for 3036 to allow greater clearance.



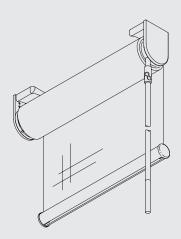


## Fascia cover 4702 for system 4830



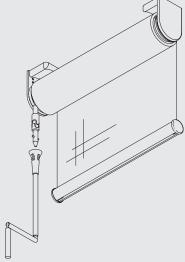
4702 Profile 4739 Seal (optional) 4736 Cover left 4738 Cover right 4735 Fascia holder (x2)

#### Crank operation for system 4830



With fixed crank 2747





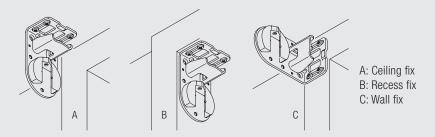
With detachable crank 2746

## **Fitting Information**

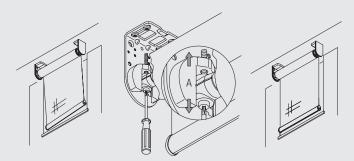
#### WARNING

Young children can be strangled by loops in pullcords, chains, tapes and inner cords that operate the product. To avoid strangulation and entanglement, keep cords out of the reach of young children. Cords may become wrapped around a child's neck. Move beds, cots and furniture away from window covering cords. Do not tie cords together. Make sure cords do not twist to create a loop.

#### Bracket positioning and basic fitting features

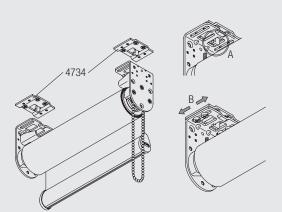


#### Adjustable stainless steel bracket set (for vertical adjustments)



Vertical adjustment of the system (A) allows the head tube to be levelled.

#### Hook-in installation plates



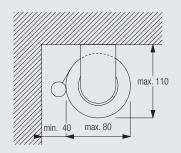
The brackets can be laterally adjusted by up to 15mm.

Pre-fitted hook-in plates (A) take the weight of the blind whilst adjusting the final positioning of the brackets.

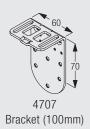


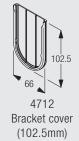
4830

#### Ceiling fix



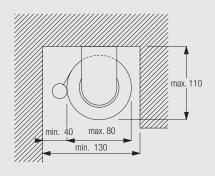


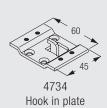




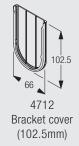


#### Recess fix





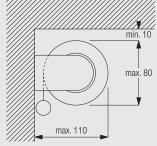




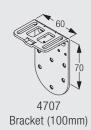


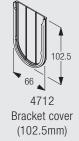
Wall fix





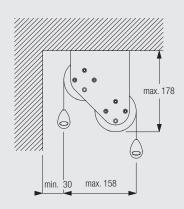


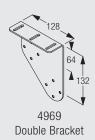


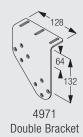




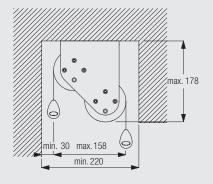
#### Ceiling fix with double brackets 4969 and 4971

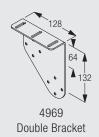






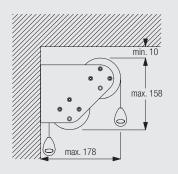
#### Recess fix with double brackets 4969 and 4971

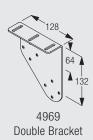


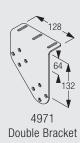




Wall fix with double brackets 4969 and 4971







## **Standard Accessories**

4701	Profile	
4712	Bracket cover (102.5mm)	
4734	Hook in plate	
4903	Bottom bar	G
10400	Safety Cord Retainer	

4707	Bracket (100mm)	•
4713	Top bracket cover	
4845	Metal bead chain	Ó
4944	Bottom bar endcover set	



## **Optional Accessories**

2746	Detachable crank handle	2747	Fixed crank handle	
3036	Bracket (47mm)	3133	Bracket cover (60mm)	
3134	Extension bracket (60mm)	3799	Cord Tidy	
4702	Profile (fascia)	4708	Connection bracket double system (100mm wall fixing)	<u>\$:</u>

4709	Connection bracket double system (100mm ceiling fixing)	4735	Holder (fascia)	
4736	Cover left (fascia)	4738	Cover right (fascia)	
4739	Seal (fascia)	4744	Connection bracket cover	U
4748	Holder	4948	Wire rope (ø 1,5mm)	/
4969	Double Bracket	4971	Double Bracket	
8249A	Fastener			





# www.silentgliss.co.uk www.silentglissglobal.com

Silent Gliss Ltd
Pyramid Business Park
Poorhole Lane
Broadstairs
Kent
CT10 2PT
Great Britain

Tel: +44 (0) 1843 863571 Fax: +44 (0) 1843 864503 info@silentgliss.co.uk Silent Gliss Global Ltd Pyramid Business Park Poorhole Lane Broadstairs Kent CT10 2PT Great Britain

Tel: +44 (0) 1843 874250 Fax: +44 (0) 1843 874457 info@silentglissglobal.com